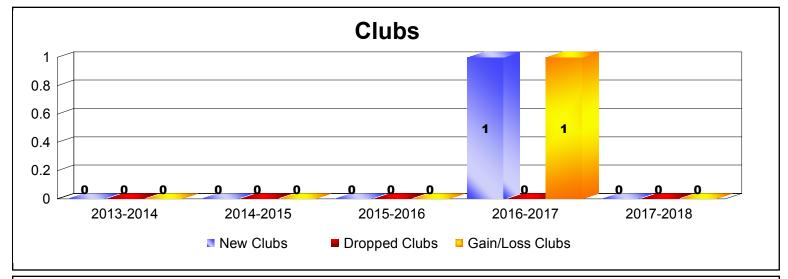
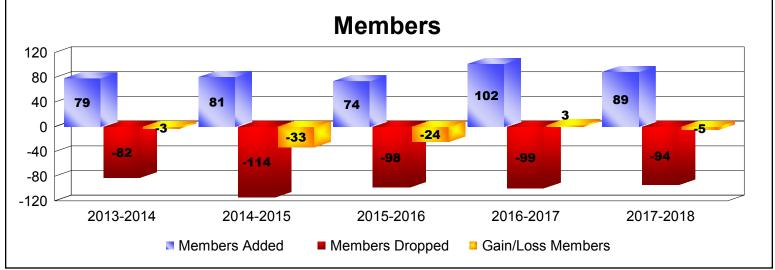
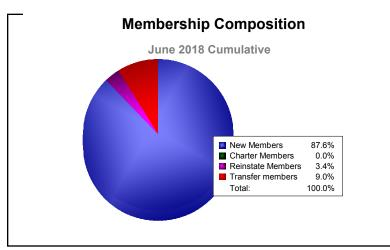
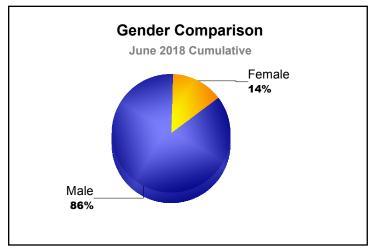
District 1110S As of June 2018 Cumulative

Year	New Clubs	Dropped Clubs	Gain/ Loss Clubs	New Members	Charter Members	Reinstate Members	Transfer Members	Total Member Added	Total Members Dropped	Gain/ Loss Members
2013-2014	0	0	0	75	0	0	4	79	-82	-3
2014-2015	0	0	0	72	0	3	6	81	-114	-33
2015-2016	0	0	0	65	0	3	6	74	-98	-24
2016-2017	1	0	1	73	22	1	6	102	-99	3
2017-2018	0	0	0	78	0	3	8	89	-94	-5
Average	0	0	0	73	4	2	6	85	-97	-12









MBR0065 Page 1 of 1 8/27/2018 9:22:39AM